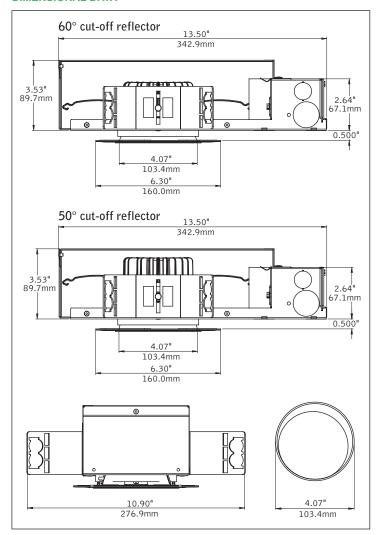
# ID+ 3.5" Trimless

**LED TITLE 24 (JA8) WALL WASH** 





# **DIMENSIONAL DATA**



## **FEATURES**

Low profile housing meets Title 24 (JA8) requirements.

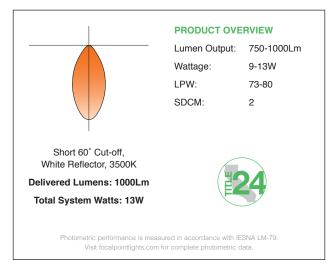
ChromaSure: Color consistency resulting in a 2-step MacAdam ellipse across the entire ID+ product line.

Field adjustability of ceiling thickness from 0.5" - 1.5".

 $50^{\circ}$  cut-off and  $60^{\circ}$  cut-off reflector options available.

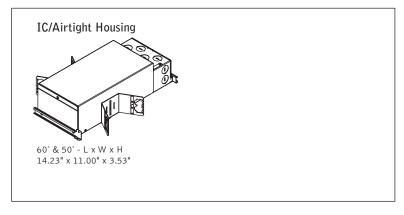
Selection of dimming drivers available.

## **PERFORMANCE**



fixture: projec

## **HOUSING DETAILS**



#### **HOUSING SPECIFICATIONS**

#### Construction

Type IC inherently protected, suitable for direct contact with insulation. Restrictive airflow per ASTM-E283. Butterfly brackets allow mounting to  $\frac{1}{2}$  emt. Order bar hangers as an accessory. Die-cast aluminum heat sink designed for maximum thermal dissipation. Die-formed housing and integral junction box with (7)  $\frac{1}{2}$  pry outs. Accommodates ceiling thicknesses up to 0.5" standard, field adjustable up to 1.5" thickness. For thicker ceiling consult factory. Fixture will not exceed 5 lb.

#### Electrical

Choice of constant current dimming drivers. Power factor > .9 typical.

#### Lahole

UL and cUL Listed. Suitable for Dry, Damp or Wet Locations, indoor use only. Meets high efficacy standards of California Title 24 (JA8).

## Lumen Maintenance

Reported: L70 at >55,000 hours Calculated: L70 at 420,000 hours
L90 at >55,000 hours

Derived from EPA TM-21 calculator. Based on typical conditions, consult factory for additional data.

#### Reliability

At Focal Point, our products are designed to stand the test of time. Each luminaire is engineered using superior components, manufactured with the utmost care and rigorously tested. Contact us for reliability data.

## Warranty

LED System rated for operation in ambient environments up to 25°C. 5-year limited warranty.

#### **TRIM & LED SPECIFICATIONS**

# LED System

Proprietary array incorporates premium LEDs on a robust platform. May be specified in 2700K, 3000K, 3500K or 4000K, CRI>90. Color accuracy within 2 SDCM. Aluminum heat sink provides appropriate thermal management.

#### Aesthetics

Parabolic reflector cone ensures glare free optics. Reflector is .050 spun aluminum.

# Optics

50-degree or 60-degree cut-off to light source and its image. Wall wash features acrylic diffuser to provide smooth illumination down the wall.

## PERFORMANCE CHART-SHORT 60° CUT-OFF

Delivered Lumens	System Watts	LPW
750	9	80
900	11	80
1000	13	73

Based on Trimless, 3500K, 90CRI, Wide Flood, Clear Diffuse. See page 3 for lumen performance multipliers. Lumen output may vary  $\pm 1/2$  5%. Actual wattage may vary  $\pm 1/2$  5%.

#### HOUSING ORDERING

HOUSING ORDERING		
Housing Series ID+ 3.5" Title 24 (JA8) Round Housing	FLC3WT4	FLC3WT4
Trim Type		RT
Round Trimless	RT	
Lumen Output		
750 Lumen	750L	
900 Lumen 1000 Lumen	900L 1000L	
(Forward Phase (LFP) driver only)	TOOOL	
Voltage		120
120V	120	
Control System & Dimming Level		
0-10V - 0% Dimming	LZ1	
0-10V - 1% Dimming Forward Phase	L11 LFP	
(1000 Lumens only)		
Housing Type	10	IC
IC Rated / Airtight	IC	
Factory Options Bar Hangers	ВН	
TRIM & LED MODULE		
Aperture		LC3T4
3.5" Round Reflector	LC3T4	
Trim Type		RT
Round Trimless	RT	
Lumen Output (Trim & housing output must match)		
750 Lumen	750L	
900 Lumen	900L	
1000 Lumen	1000L	
Color Temperature 2700K, 90+ CRI	927K	
3000K, 90+ CRI	930K	
3500K, 90+ CRI	935K	
4000K, 90+ CRI	940K	
Optic	\A/\A/T	
Tall Cone with 50° cut-off Short Cone with 60° cut-off	WWT WWS	
Color	*****	
Clear Diffuse	CD	

White WH

# **LUMEN PERFORMANCE MULTIPLIER CHART - ROUND WALL WASH**

Option	Description	Ordering Code	Multiplier
Trim Type	Round Trimless	RT	0.92
	Round Overlap	RO	0.89
Color Temperature	2700K, 90+ CRI	927K	0.93
	3000K, 90+ CRI	930K	1.00
	3500K, 90+ CRI	935K	1.00
	4000K, 90+ CRI	940K	1.08
Optic	Tall Cone with 50° cut-off	WWT	0.99
	Short Cone with 60° cut-off	WWS	1.00
Color	Clear Diffuse	CD	1.00
	White	WH	1.13