
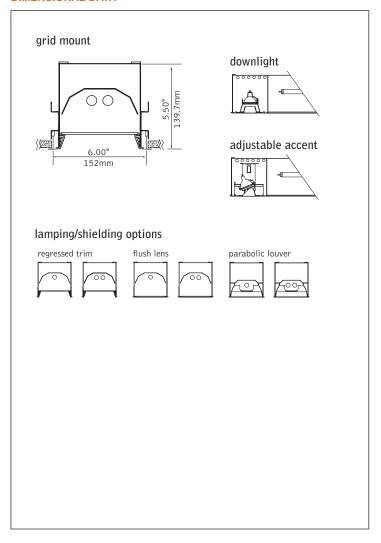
# Avenue® 6 + id®

FLUORESCENT FOR TECHZONE™ CEILING SYSTEMS





# **DIMENSIONAL DATA**




# **FEATURES**

Avenue® 6 integrates with TechZone™ Ceiling Systems for a clean, unobtrusive aesthetic.

1 and 2 lamp fluorescent T5/T5HO or T8 combined with (2) 50 watt MR16 modules.

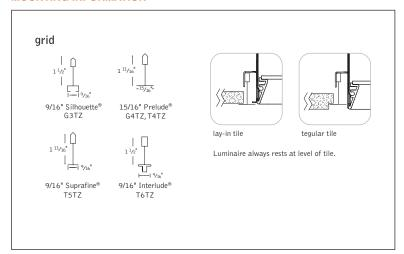
Fluorescent shielding options include corrugated or solid regressed trim, flush lens or parabolic louver.

## PERFORMANCE



fixture: project

## MOUNTING INFORMATION



#### **SPECIFICATIONS**

#### Construction

One-piece 20 Ga. steel housing. Corrugated and solid regress trim constructed of 6063-T5 extruded aluminum finished in Matte Satin White. 20 Ga. steel, universal flange rail finished in Matte Satin White. Housing includes thermally protected (50W max), (T-rated) MR16 modules. Die-cast trim is keyed to housing during relamping via swing clear torsion springs. Torsion springs pull up tight to the ceiling and install in 90° increments. No visible fasteners within the trim. Mechanical light traps eliminate light leaks. Positional brackets supplied as standard. 4' unit weight: 18 lbs., 5' unit weight: 25 lbs.

## Optic

22 Ga. steel reflectors finished in High Reflectance White powder coat. Acrylic lens diffuser .118" thick, frosted clear. Parabolic louver: .75"H x 1.5" frequency fabricated of low iridescent, semi-specular premium grade aluminum. Louver can be specified with matte white finish. MR16 optics provide 50° cutoff to the lamp and lamp image. Die–cast parabolic cone ensures glare free optics. Clear Specular "CS", Clear Diffuse "CD", Black Specular "BS", Black Baffle "BB" and White Baffle "WB" are painted finishes.

## Adjustment Mechanism

Auto Memory for relamping, lamp returns to preset aiming position. Mechanism is stainless steel with, matte black finish, and holds lamp and lenses independently. Hot aiming with Philips screwdriver allows for 363° rotation and 0-45° vertical tilt when Adjustable Accent "AA" is specified. Hand and trim rotate with the lamp so as not to block the beam of light. Mechanism pulls down from recessed housing for quick and easy relamping. Vertical angle and horizontal rotation indicators display positioning. Tempered soft focus lens supplied as standard. Lens tray can hold up to three accessories, up to 3/8" thick. Lenses remain undisturbed during relamping.

#### Electrical

Luminaires are individually wired for specified circuits. Thru-wiring not available. Electronic ballasts are thermally protected and have a Class "P" rating. Porcelain bi pin socket with #18 Teflon leads with keyed quick connection. Thermally protected, guards against overheating and misuse of insulation. Transformers available in 120V or 277V electronic. Consult factory for dimming specifications and availability.

#### Labels

UL and cUL listed.

# Finish

Polyester powder coat applied over a multi-stage pre-treatment.

| ORDERING  |              |      |
|---|--------------|------|
| Luminaire Series  |              | FAV6 |
| Avenue 6 TechZone   | FAV6         |      |
| Shielding   | OD           |      |
| Corrugated Regressed Trim Frst.Lns<br>Solid Regressed Trim Frosted Lens     | CR<br>SR     |      |
| Flush Frosted Lens  | FL           |      |
| Parabolic Louver  | PL           |      |
| (T5/T5HO only) White Painted Parabolic Louver                               | PW           |      |
| (T5/T5HO only)  |              |      |
| Corrugated Regressed Trim with MicroGlow <sup>™</sup> Lens                  | CRM          |      |
| Solid Regressed Trim with   | SRM          |      |
| MicroGlow Lens Flush MicroGlow Lens   | FLM          |      |
| Lamping   | I LIVI       |      |
| One Lamp T5   | 1T5          |      |
| One Lamp T5HO   | 1T5HO        |      |
| One Lamp T8   | 1T8<br>2T5   |      |
| Two Lamp T5<br>Two Lamp T5HO  | 2T5HO        |      |
| Two Lamp T8   | 2T8          |      |
| Circuits  |              |      |
| Dual Circuit (Fluor, switched separately from incandescent)                 | 2C           |      |
| Three Circuit   | 3C           |      |
| (Circ. 1 & Circ. 2 Fluor./Circ. 3 Incandescent)  Voltage                    |              |      |
| 120 Volt  | 120          |      |
| 277 Volt  | 277          |      |
| Ballast   |              |      |
| (Consult factory for 5' dimming options)  Electronic Program Start <10% THD | S            |      |
| 0-10V   | D7           |      |
| Lutron 1% 3-wire<br>Lutron 1% H-Series                                      | DH<br>DK     |      |
| TechZone™ Ceiling System  | DK           |      |
| Configurations  |              |      |
| 9/16" Silhouette Slot-tee Tegular<br>15/16" Prelude Lay-in                  | G3TZ<br>G4TZ |      |
| 15/16" Prelude Lay-III  | T4TZ         |      |
| 9/16" Suprafine Tegular   | T5TZ         |      |
| 9/16" Interlude Node Tegular  | T6TZ         |      |
| mr16<br>Fixed Downlight   | DNF          |      |
| 0-45° Adjustable Accent   | AA           |      |
| Flush Mount   | 2FM          |      |
| Reflector Color   |              |      |
| Clear Specular<br>Clear Diffuse   | CS<br>CD     |      |
| Black Specular  | BS           |      |
| Black Baffle  | ВВ           |      |
| White Baffle (Baffle available for downlight only)                          | WB           |      |
| Lens Accessories  |              |      |
| Hex Louver  | HL           |      |
| Linear Spread Lens Prismatic Spread Lens                                    | LSL<br>PSL   |      |
| Sand Blasted Lens   | SBL          |      |
| Clear Lens  | CL           |      |
| UV Lens   | UVL          |      |
| Factory Options Chicago Plenum  | СР           |      |
| Emergency Battery Pack*   | EM           |      |
| (4' Luminaires Only. Not available on 3 Cir.)                               | FU           |      |
| HLR/GLR Fuse<br>Include 3000K Lamp*   | L830         |      |
| Include 3500K Lamp*   | L835         |      |
| Include 4100K Lamp*   | L841         |      |
| Finish  | \A/LI        | WH   |
| Matte White Housing & Trim Plate  | WH           |      |
| Luminaire Length 4' Nominal Housing   | 4'           |      |
| 5' Nominal Housing  | 5'           |      |
|   |              |      |